

# Journal of **Entomology**

ISSN 1812-5670



www.academicjournals.com

#### ට OPEN ACCESS

#### Journal of Entomology

ISSN 1812-5670 DOI: 10.3923/je.2018.13.18



## Research Article Temperature as a Key Aspect in the Survival of *Hadronotus leptocorisae* Offspring

<sup>1</sup>Fri Maulina, <sup>2</sup>Novri Nelly, <sup>2</sup>Hidrayani and <sup>2</sup>Hasmiandy Hamid

<sup>1</sup>Agricultural Polytechnic of Payakumbuh/Study Program of Agricultural Sciences, Post Graduate Program, Andalas University Pascasarjana Building, Limau Manis, 25163 Padang, Indonesia <sup>2</sup>Department of Plant Protection, Faculty of Agriculture, Andalas University, Limau Manis, 25163 Padang, Indonesia

### Abstract

**Background and Objective:** Temperature and survival of a parasitoid egg before it reaches the adult stage are some of the most important biological parameters that must be understood to effectively and efficiently perform parasitoid mass rearing in a laboratory. The objectives of this study were to determine the best maintenance tube size for the longevity of the adult parasitoid, *Hadronotus leptocorisae* (*H. leptocorisae*), to determine the survival rate of the eggs laid by this parasitoid and to determine the fitness and sex ratio of the offspring. **Materials and Methods:** The eggs of *Leptocorisa oratorius* (*L. oratorius*) were collected from paddy fields in Sungai Sapih, Padang city and the experiments were carried out in a laboratory at 25°C and at room temperature. Data on the temperature differences were analyzed by a t-test and the various tube sizes were analyzed by a completely randomized design with STATISTIC 8.0 programs. A descriptive method was used to present fitness data. **Results:** The ideal maintenance temperature to ensure longevity of the parasitoid *Hadronotus leptocorisae* is 25°C. The tube size used at that temperature is not significantly affected. The mean survival of eggs laid by a female *H. leptocorisae* until adulthood was 68.2%. The mean longevity of males and females was  $13.7 \pm 3.2$  and  $15.5 \pm 3.2$  days, respectively. The mean male parasitoid body size was  $1.0 \pm 0.1$  mm long and  $0.5 \pm 0.1$  mm wide. The percentage of parasitoid males was 30%. **Conclusion:** The best condition for rearing with a high survival rate is  $25^{\circ}$ C with no specific tube size.

Key words: Leptocorisa oratorius, survival, paddy pest, Hadronotus leptocorisae offspring, temperature

Citation: Fri Maulina, Novri Nelly, Hidrayani and Hasmiandy Hamid, 2018. Temperature as a key aspect in the survival of *Hadronotus leptocorisae* Offspring. J. Entomol., 15: 13-18.

Corresponding Author: Fri Maulina, Agricultural Polytechnic of Payakumbuh/Study Program of Agricultural Sciences, Post Graduate Program, Andalas University Pascasarjana Building, Limau Manis, 25163 Padang, Indonesia

Copyright: © 2018 Fri Maulina *et al.* This is an open access article distributed under the terms of the creative commons attribution License, which permits unrestricted use, distribution and reproduction in any medium, provided the original author and source are credited.

Competing Interest: The authors have declared that no competing interest exists.

Data Availability: All relevant data are within the paper and its supporting information files.

#### INTRODUCTION

The *Hadronotus leptocorisae* Nixon (*Gryon nixoni* Masner) parasitoid have been reported to be in the eggs of the rice bug (*Leptocorisa oratorius* Fabricius) at Lombok Island, West Nusa Tenggara Province<sup>1</sup> and at Padang Pariaman<sup>2</sup> and Tanah Datar<sup>3</sup> Regency, West Sumatra Province, Indonesia. The existence of parasitoid required biological studies to determine effective and efficient biological control agents<sup>4,5</sup>. One such biological study was the mass rearing of parasitoids in the laboratory to obtain offspring<sup>5</sup> parasitoids that had high fitness and were ready to be introduced into the field.

The survival of eggs laid by a parasitoid on the host before it emerges as an adult is essential to the continuity of its use as a biological control agent. Insect survival responses (including parasitoids) are affected by temperature<sup>6,7</sup>, host susceptibility (i.e., host stage)<sup>6,8</sup> and parasitoid virulence<sup>8</sup>. Temperature determines the superparasitism of a parasitoid<sup>9</sup>, which affects its survival. Parasitoid survival does not vary linearly with temperature, because survival depends on the type of parasitoid. High mortality usually occurs at lower and upper threshold temperatures<sup>6</sup>, so it is important to understand which temperature is suitable to the development of parasitoids. Optimum temperatures are required for parasitoids to adequately complete their life cycle. The ideal temperature to ensure the longevity of the H. leptocorisae adult parasitoid as an egg parasitoid of Leptocorisa oratorius is 25°C for a 22.6 days life cycle<sup>10</sup>. The effects of maintenance tube size on the longevity of *H. leptocorisae* parasitoids at room temperature and at 25°C were done in this study. In addition, the survival of the H. leptocorisae eggs, the fitness and sex ratio of *H. leptocorisae* offspring at 25°C were found. Therefore, this information can be used as a reference in mass rearing of *H. leptocorisae* in the laboratory.

#### **MATERIALS AND METHODS**

Longevity of the *Hadronotus leptocorisae* parasitoid at different temperatures and in different tubes: Samples (the eggs of *L. oratorius*) were collected from paddy fields of Sungai Sapih, Padang City (20 m above the sea level) using a transect line method (1 km). The land selection criteria were that the area had to be at least 3 ha and the condition of paddy plants had to be at a milk mature stage. The collected eggs were observed at the Insect Bioecology Laboratory, Plant Protection Department of Andalas University (220 m above the sea level). This activity was conducted from

September, 2016 until January, 2017. Imago of *H. leptocorisae* that emerged from the egg were placed in test tubes of different sizes (diameter:height) (cm:cm) as follows: A (1:7), B (1:9.5), C (2:10), D (1.5:12.5), E (2:14), F (2:17) and G (2.5:20). A drop of honey was placed on the inside of the test tube and the tubes were placed under two conditions, at 25°C and at room temperature. Observations were conducted every day until the imago parasitoid was dead.

Survival of the Hadronotus leptocorisae parasitoid at optimum temperatures: The most suitable temperature for the development of the H. leptocorisae parasitoid (the result of step one), i.e., 25°C, was used for survival testing of parasitoid offspring. The adult female sample of the H. leptocorisae parasitoid that was used as the survival test included 4 parasitoids. The 4 female parasitoids were inserted into a separate enclosed test tube in which there was already a male parasitoid. Then, the male and female parasitoids were allowed to copulate for 24 h. The adult female was transferred into a separate test tube where they were placed on pias paper that had 10 eggs from the host for oviposition. After 24 h, the eggs were replaced with new eggs (from the insect cage). This activity was done every day until the female parasitoid was dead. Observations of the parasitoid offspring included those related to fitness (i.e., longevity (observations are made daily), morphology (observations were performed under the binocular stereo microscope), Carton SPz 50 (Aven Tools, USA) and photographed with the Olympus SZ 14 camera that was inserted a millimeter with a snipping tool) and sex ratio.

**Statistical analysis:** Data on the temperature differences were analyzed by a t-test and the variance of tubes was analyzed by a completely randomized design. A correlation analysis between the various parameters was conducted using linear regression. The statistical analysis were conducted in STATISTICS 8.0 (USDA, NRCS, USA). The fitness data were reported using descriptive statistics as the means ± standard deviation and the sex ratio was calculated by the percentage of live males as follows:

PM (%) = 
$$\frac{M}{M+F} \times 100$$
 (1)

Where:

- PM = Percentage of live males
- M = Amount of emerging males
- F = Amount of emerging female

#### RESULTS

Longevity of the *Hadronotus leptocorisae* parasitoid at different temperatures and in different tubes: The longevity

of the *H. leptocorisae* parasitoid that emerged from the eggs of the rice bug (*L. oratorius*) that was maintained under different temperature conditions was significantly different (p = 0.003) between room temperature and 25°C with a mean longevity of 9.7 and 19.1 days, respectively. The various tube size treatments showed that the longevities of the adult *H. leptocorisae* parasitoid were not different at 25°C, whereas, at room temperature, there was a difference in the longevity between treatments A and C with E, F and G (Table 1).

Survival of the *Hadronotus leptocorisae* parasitoid at the optimum temperature: Testing four *H. leptocorisae* parasitoid females at the optimum temperature ( $25^{\circ}$ C) showed that the eggs that were laid (4-28 eggs) were highly varied with a mean of  $11 \pm 11.2$  grains (Fig. 1). The percentage of eggs that had been able to survive until the adult stage was 52%. Overall, of the 44 eggs from the 4 female parental parasitoids, 78% survived until the adult stage (Table 2).

The tests that were performed showed that the proportion of surviving parasitoid female imago (lx) declined sharply 12 days after the imago was treated (Fig. 2), whereas, the eggs that were laid and survived as imago fluctuated from day 2-9. Overall, the potential age for a female imago to lay its

eggs is from the 2nd to the 9th day, however, when it is above the age of 12 days, there is a decrease in its reproductive rate  $(lx \times mx)$ .

#### Fitness of Hadronotus leptocorisae offspring parasitoids:

The growth/development of the eggs laid on the host (*L. oratorius* egg) were quite high at 25 °C. More than half of the eggs (68.2%) (Table 2) survived until adult-stage parasitoids. The high survival of the eggs illustrates that the environmental conditions were suitable for mass rearing of the parasitoid in the laboratory. The longevity of male and

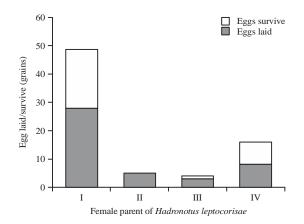


Fig. 1: Ability of the female to lay eggs and the survival of the *Hadronotus leptocorisae* parasitoid at optimum temperature conditions

Treatment of tubes	Volume of tubes (cm³)	Longevity of adult <i>Hadronotus leptocorisae</i> at room temperature (days)	Longevity of adult <i>Hadronotus leptocorisae</i> at 25°C (days)				
				A	5.5	12.5ª	25.2ª
				В	7.5	12.2 <sup>ab</sup>	20.3ª
C	31.4	13.4ª	20.3ª				
D	22.1	8.4 <sup>bc</sup>	15.9ª				
E	44.0	7.8°	18.8ª				
F	53.4	7.8 <sup>c</sup>	16.8ª				
G	98.1	5.6°	16.2ª				

Table 1. Longevity of *Hadronotus leptocorisae* at room temperature and 25 °C with a variety of tubes

The number in the right columns followed by the same notation are not significantly different by LSD test 5% level (CV = 1.97)

Table 2: Fitness of *Hadronotus leptocorisae* parasitoid offspring from four parasitoid female parents that survive until the adult stage at the optimum temperature (25°C)

Description of the indicator	Value±SD
Total eggs laid/four female parents (grains)	44.0
Total percentage of eggs that survive to adulthood/four female parents (%)	68.2
Longevity of male (days)	13.7±3.2
Longevity of female (days)	15.5±3.2
Morphology	
Male length (mm)	1.0±0.1
Male width (mm)	0.5±0.1
Female length (mm)	1.1±0.1
Female width (mm)	0.5±0.1
Sex ratio	
Percentage of males (%)	30.0

J. Entomol., 15 (1): 13-18, 2018

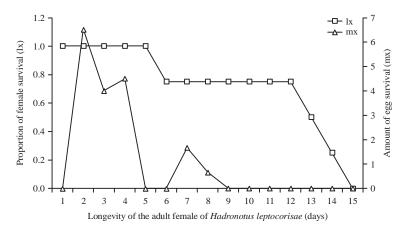


Fig. 2: Survivorship of the female *Hadronotus leptocorisae* parasitoid

female parasitoid offspring under laboratory conditions at  $25^{\circ}$ C was  $13.7 \pm 3.2$  and  $15.5 \pm 3.2$  days, respectively. The body size of the female parasitoid was larger than that of the male in terms of length and width, which were  $1.1 \pm 0.1$  and  $0.5 \pm 0.1$  mm and  $1.0 \pm 0.1$  and  $0.5 \pm 0.1$  mm, respectively. The sex ratio between female and male parasitoids of *H. leptocorisae* was 30:70, meaning 30% of the parasitoids that emerged were male and 70% were females.

#### DISCUSSION

In this study, conditions at 25°C (the optimum temperature based on our previous studies) were compared with the standard condition, i.e., room temperature. Samples were placed in test tubes of various sizes to understand the effect of maintenance space on longevity. The obtained results demonstrated that 25°C provides the highest longevity. The use of different test tube sizes did not have an effect when the sample was placed in a 25°C room condition. Under these conditions, the temperature in the tube is the same as the room temperature at 25°C. The constant temperature was more suited to the metabolism of the adult parasitoid H. leptocorisae, thus resulting in longer longevity than when the samples were at room temperature. Similarly, the placement of the samples at room temperature provided the same conditions as the maintenance tube so that changing the temperature makes a difference in the length of the longevity of the H. leptocorisae adult parasitoid. There are differences in test tubes A and C with E, F and G in terms of longevity of the H. leptocorisae adult parasitoid. This result was reinforced by the high correlation between the various tube sizes and the length of adult longevity of H. leptocorisae, i.e., R = 0.89 or at 25 °C, the lower correlation is R = 0.55 (Fig. 3). Adult longevity will contribute to the number of eggs that are exposed affecting the sustainability of their existence in the field.

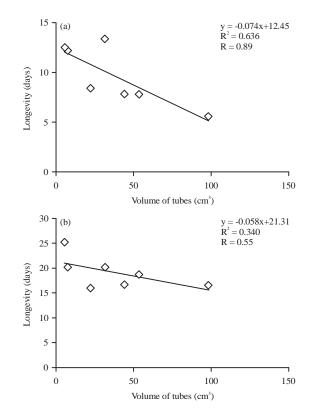


Fig. 3(a-b): Correlation between the volumes of the rearing tube with the longevity of the *Hadronotus leptocorisae* parasitoid under two conditions (a) Room temperature and (b) 25°C

The survival ability of *H. leptocorisae* eggs until they emerge as adults is greater than 50% for both the mean count or with four female parental parasitoids (i.e., 52 and 78%, respectively), illustrating that the parasitoid can be developed in the laboratory. The temperature of 25°C as the test temperature was based on previous research<sup>10</sup> that the imago parasitoid *H. leptocorisae* survived the longest at 22.6 days,

thus, it is expected to have a duration of oviposition that will be longer throughout its life. This condition was very important in the empowerment of natural competitors as a biological control agent of the pest. Their survival can be determined not only by temperature<sup>11</sup> but also by nutrition in both artificial agroecosystems<sup>11</sup> and the field<sup>12,13</sup>. Determining the optimum laboratory conditions should be carried out on host that a uniformity. In the present study, the high variation in the number of eggs is likely related to the different gualities of eggs on the host. Eggs were used from a host maintenance sample with relatively uniform ages and sizes, but when egg dissection occurred, the eggs were empty. No adult pest of L. oratorius was found on (if not parasitized), or the adult parasitoid *H. leptocorisae* was found (if eggs are parasitized) (unpublished data). This condition causes the eggs that were parasitized by the parasitoid females to not be able to develop.

The female H. leptocorisae parasitoid offspring had a longer longevity than males  $(13.7 \pm 3.2 \text{ and } 15.5 \pm 3.2 \text{ days},$ respectively), which is a common phenomenon in insects. Life expectancy in females is almost always greater than in males. When compared with parasitoid sample data collected from the field, the difference in the mean age of parasitoids between males and females was relatively longer at  $22.6\pm5.4$  days<sup>10</sup>. The width and length of the *H. leptocorisae* female parasitoid are also greater than that of males  $(1.1\pm0.1 \text{ and } 0.5\pm0.1 \text{ mm and } 1.0\pm0.1 \text{ and } 0.5\pm0.1 \text{ mm},$ respectively). Body size is related to the nutrients that are in the host (body fluid host). The larger the host, more food reserves are available for the parasitoids in the host (endoparasitoid). The H. leptocorisae female parasitoid has can detect the host before laying its eggs, by using an antenna or ovipositor as a detector tool. According to Anggraeni et al.14, the behavior of H. leptocorisae, laying eggs begins with an examination of the host and is followed by oviposition. The presence of more females than males (70:30) is an advantage because the females are going to spawn on the rice bug eggs. Females who continue will be a biological control agent in the field. There are differences in the sex ratio of *H. leptocorisae* in the field (unpublished data), i.e., there are more males than females. This result suggests that under no choice conditions, the female parasitoid tends to place the female first so that the sustainability of the offspring is maintained. According to research of the Aenasius bambawalei parasitoid,<sup>5</sup> the temperature in a 24 h treatment had significant effects on its offspring sex ratio, i.e., the stable temperature. The offspring sex ratio is another critical index of parasitic fitness.

#### CONCLUSION

The highest longevity for adult *Hadronotus leptocorisae* parasitoids is at a temperature of 25 °C. There was a correlation (0.636) between the maintenance tube size with the longevity of adult *H. leptocorisae* at room temperature but not at 25 °C. When rearing the parasitoid *H. leptocorisae* at 25 °C without a specific size tube, the survival ability of *H. leptocorisae* eggs until they emerge as adults was greater than 78%.

#### SIGNIFICANCE STATEMENT

This study identifies the appropriate maintenance tube size and rearing room temperature for the longevity of the adult *Hadronotus leptocorisae* parasitoid that can increase the oviposition time of a female parasitoid. This study will help researchers to identify mechanisms to help the adult parasitoid survive, so that oviposition time and potential for being a biological control agent will increase. Thus, a reduction will be seen in the issue of failing biological agents.

#### ACKNOWLEDGMENTS

Authors would like to thank the Direktorat Jenderal Pendidikan Tinggi Kementerian Pendidikan dan Kebudayaan that provided the Pendidikan Pascasarjana Dalam Negeri (BPPDN) scholarships with contract number 8222/A4.2/KP/2015 and the research arm of Penelitian Disertasi Doktor with contract number 1488a/PL25/PL/2017.

#### REFERENCES

- 1. Jamili, A. and T. Anggraeni, 2012. Sex ratio parasitoid telur *Hadronotus leptocorisae* (Hymenoptera: Scelionidae) pada telur *Leptocorisa acuta* (Hemiptera: Alydidae) muda dan dewasa. J. Agroteksos, 22: 50-57.
- Maulina, F., N. Nelly and Hidrayani, 2014. Potensi pengembangan parasitoid telur walang sangit (*Leptocorisa oratorius* F.) di Kabupaten Padang Pariaman. Prosiding Seminar Nasional Kebijakan dan Pengembangan Teknologi Hilirisasi Dalam Upaya Peningkatan Nilai Tambah Produk Pertanian, December 3, 2014, Payakumbuh State Agriculture of Polytechnic, pp: 28-37.
- Maulina, F., N. Nelly, Hidrayani and H. Hamid, 2016. Species diversity and parasitization of rice bug (*Leptocorisa oratorius* Fabricus) egg parasitoidsin Tanah Datar Regency, West Sumatra. Pros. Sem. Nas. Masy. Biodiv. Indon., 2: 109-112.

- Qodir, H.A., N. Maryana and Pudjianto, 2017. Biology of Scelio pembertoni Timberlake (Hymenoptera: Scelionidae) on eggs of Oxya japonica (Thunberg) (Orthoptera: Acrididae). J. Entomol. Indon., 14: 58-68.
- Zhang, J., J. Huang, Y. Lu and T. Xia, 2016. Effects of temperature and host stage on the parasitization rate and offspring sex ratio of *Aenasius bambawalei* Hayat in *Phenacoccus solenopsis* Tinsley. Peer J., Vol. 4. 10.7717/peerj.1586.
- Mironidis, G.K. and M. Savopoulou-Soultani, 2009. Development, survival and growth rate of the *Hyposoter didymator-Helicoverpa armigera* parasitoid-host system: Effect of host instar at parasitism. Biol. Control, 49: 58-67.
- Regniere, J., J. Powell, B. Bentz and V. Nealis, 2012. Effects of temperature on development, survival and reproduction of insects: Experimental design, data analysis and modeling. J. Insect Physiol., 58: 634-647.
- Bilodeau, E., J.F. Guay, J. Turgeon and C. Cloutier, 2013. Survival to parasitoids in an insect hosting defensive symbionts: A multivariate approach to polymorphic traits affecting host use by its natural enemy. PLoS ONE, Vol. 8, No. 4. 10.1371/journal.pone.0060708.
- Nelly, N. and D. Buchori, 2016. Effect of temperature and host density on superparasisme by *Eriborus argenteopilosus*. Implication for biological control. J. HPT Tropika, 16: 90-97.

- Maulina, F., N. Nelly, Hidrayani and H. Hamid, 2016. Parasitization levels and temperature tolerance of rice bug (*Leptocorisa oratorius* Fabricus) egg parasitoids from West Pasaman Regency, West Sumatra: Effort of mass rearing of biological agents. In Transforming Awarennes of the Important of Sustainability through Joint Action. Berjaya Hotel Colombo, Sri Lanka, October 20-22, 2016. SAFE Network, pp: SAT-50.
- Tena, A., F.L. Wackers, G.E. Heimpel, A. Urbaneja and A. Pekas, 2016. Parasitoid nutritional ecology in a community context: The importance of honeydew and implications for biological control. Curr. Opin. Insect Sci., 14: 100-104.
- Maulina, F. and Muflihayati, 2013. Conservation of Diadegma semiclausum Hellen. parasitoids as biological control to *Plutella xylostella* Linn. with adult food exploration. Int. J. Adv. Sci. Eng. Inform. Technol., 3: 6-8.
- 13. Fei, M., R. Gols, F. Zhu and J.A. Harvey, 2016. Plant quantity affects development and survival of a gregarious insect herbivore and its endoparasitoid wasp. PLoS ONE, Vol. 11, No. 3. 10.1371/journal.pone.0149539.
- Anggraeni, T., A. Jamili and Umrah, 2010. Perilaku dan penentuan oviposisi dari parasitoid telur *Hadronotus leptocorisae* (Hymenoptera) pada telur hama bulir padi *Leptocorisa acuta* (Hemiptera). Biocelebes, 4: 76-79.